BACK COVER

Perfect Bound Cover Outer Spread 148 x 148mm

Place your design within 'Artwork' layer and delete 'Guide' layer once finished. PDF must contain a 4 page cover with both outer

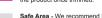
and inner covers exported as spreads.

Failure to remove guide layer will result in template printing over artwork design.

Please ensure:

- · Colour: CMYK (RGB will be converted)
- Fonts: Embeded or converted to outlines
- Image Resolution: 300dpi or higher
- Crop marks and 3mm bleed are included
- · Accepted format: PDF (one file)

Finished Size - This is the finished size of the product once trimmed.







3mm Bleed - Please extend your artwork into the bleed if you are using full colour or imagery in the background. Anything within this area will be removed once trimmed.

Please change width of spine to match the size provided by our online spine calculator before placing artwork.

FRONT COVER

0

WIDTH

KEEP IMPORTANT TEXT AND IMAGES OUTSIDE OF THIS AREA

EEP IMPORTANT TEXT AND IMAGES OUTSIDE OF THIS ARE

3MM BLEED (THIS AREA WILL BE REMOVED)

3MM BLEED (THIS AREA WILL BE REMOVED)

Perfect Bound Cover Inner Spread 148 x 148mm


Place your design within 'Artwork' layer and delete 'Guide' layer once finished. PDF must contain a 4 page cover with both outer and inner covers exported as spreads.

Failure to remove guide layer will result in template printing over artwork design.


Please ensure:

- . Colour: CMYK (RGB will be converted)
- Fonts: Embeded or converted to outlines
- Image Resolution: 300dpi or higher
- Crop marks and 3mm bleed are included
- · Accepted format: PDF (one file)

Finished Size - This is the finished size of the product once trimmed.







Please change width of spine to match the size provided by our online spine calculator before placing artwork.

INNER

SIHT

AREA

BLANK)

INSIDE BACK COVER (RIGHT PAGE)